

SEDAL GROUP

Polígono Industrial Can Sunyer · C/Química, 2-12 E-08740 Sant Andreu de la Barca (Barcelona) · Spain Tel. +34 93 680 33 00 · Fax +34 93 680 33 03 sedal@sedal.com · www.sedal.com

DIVERTER CARTRIDGES

35 & 40mm RANGE

The diverter cartridge range from Sedal consists on high-end valves that provide smooth operation along with a defined feeling of safety and precision when changing the outlets of the shower, thanks to the metallic lever and a high precision ceramic set.







DIVERTERS

VERSIONS



Diverter functionality: 2 outlets

GD-25 is a 2 way diverter that fits specially well in slim designer shower bodies, enabling to switch from rain shower to body jets in a simple turn.

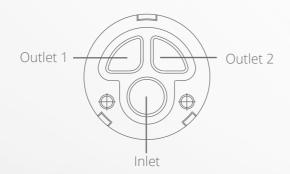
GD-25

The GD25 diverter from Sedal is a high end 25mm valve that features a high precision ceramic set with nano shelter technology by Sedal.

The operation torque has been improved while keeping a small footprint. Works perfectly paired with our TM006 Thermostatic cartridge for showers.

Slim body showers with high flow

The GD25 has a high flow rate, allowing to build slim body showers with 2 outlets providing a positive user experience while assuring environmental protection.



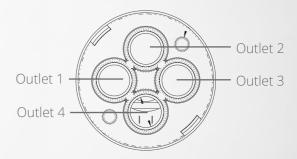


More endurance

Extended life time thanks to a high grade ceramic set made in our Technical Ceramics facilities. The metal lever improves the user perception of quality and precision in a small cartridge while ensuring an optimal functionality throughout its lifespan.



These divertrer cartridges are specially designed for complete shower systems as they allow to have four different outlets. Mixed water enters through the side windows and exits through either outlet 1, 2, 3 or 4 independently.



3 Different shaft lenghts available

The GD35 is available with three different shaft lenghts to fullfill any manufacturer requirements.

Total Height (mm)

52.2 mm 80.5 mm

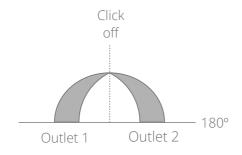
64.8 mm



GD-35

The GD35 is a high end 2 outlet 35mm diverter that provides smooth operation and high precision stop in the close position thanks to the metallic lever and a high precision ceramic set.

Works perfectly paired with our TM001 Thermostatic cartridge for showers.



Diverters with self- return

Classic diverters with manual or self-return specially designed for bath shower bodies, enabling water flow directly to the hand shower.



MANUAL OR SELF-RETURN



COMPACK + R WITH CHECK VALVE MANUAL OR SELF- RETURN



MANUAL OR

SELF-RETURN

MANUAL OR SELE-RETURN